International Food Research Journal 23(Suppl): S237-S243 (December 2016)

Journal homepage: http://www.ifrj.upm.edu.my



Modelling the convective drying process of pumpkin (*Cucurbita moschata*) using an artificial neural network

^{1,2}Onwude, D. I., ^{1*}Hashim, N., ¹Janius, R. B., ¹Nawi, N. and ¹Abdan, K.

¹Department of Biological and Agricultural Engineering, Faculty of Engineering, Universiti Putra, Malaysia, 43400 UPM Serdang, Malaysia ²Department of Agricultural and Food Engineering, Faculty of Engineering, University of Uyo, 520101 Uyo, Nigeria

Article history

Received: 21 July 2016 Received in revised form: 14 September 2016 Accepted:16 September 2016

Keywords

Mathematical modelling Thin layer drying Pumpkin Artificial neural network

Abstract

This study investigated the drying kinetic of pumpkin under different drying temperatures (50, 60, 70 and 80°C), samples thickness (3, 4, 5 and 7mm), air velocity (1.2m/s) and relative humidity (40 - 50%). Kinetic models were developed using semi-theoretical thin layer models and multi-layer feed-forward artificial neural network (ANN) method. The Hii *et al.* (2009) semi-theoretical model was found to be the most suitable thin layer model while two hidden layers with 20 neurons was the best for the ANN method. The selections were based on the statistical indicators of coefficient of determination (R²), root mean square error (RMSE) and sum of squares error (SSE). Results indicated that the ANN demonstrated better prediction than those of the theoretical models with R², RMSE and SSE values of 0.992, 0.036 and 0.207 as compared to the Hii *et al.* (2009) model values of 0.902, 0.088 and 1.734 respectively. The validation result also showed good agreement between the predicted values obtained from the ANN model and the experimental moisture ratio data. This indicates that an ANN can effectively describe the drying process of pumpkin.

Introduction

The food, agro-allied, pharmaceutical and chemical industries are becoming increasingly interested in the use of fruits and vegetables, containing high amount of carotenoids and other antioxidants, as ingredients either wholly or partly in the production of food supplements, food products, cosmetics and drugs. Pumpkin (Cucurbita moschata) has been widely used as an ingredient in a number of food, pharmaceutical and bio-product production processes. It is rich in carotenes, minerals and pectin (Krokida et al., 2003). The chemical composition is also rich in antioxidants and vitamins, which makes pumpkin a source of good health and general utilisation (Murkovic et al., 2005). However, due to its delicate nature, pumpkin requires more effective preservation methods to increase its shelf life (Doymaz, 2007).

Drying is one of the oldest methods of food and agricultural products preservation (Alonge and Onwude, 2013) which keeps the food in a stable and safe condition, thereby extending shelf life and maintaining quality attributes (Duan *et al.*, 2010; Mujumdar and Law, 2010). For most industrial applications, convectional hot air drying is widely

applied. Hot air drying involves the uniform distribution of hot air on a material undergoing dehydration and can negatively affect important properties of the food products, such as the nutritional properties and phytochemical properties. Thus, the determination of suitable drying model, drying conditions and the determination of the optimum operating parameters are indispensable in achieving great quality along with minimum product cost with maximum yield (Rodríguez *et al.*, 2014).

Artificial neural networks (ANN) computational tools, which are also seen as a complex tools for complex systems and dynamic modelling. They are inspired by the biological neural system as a useful statistical tool for nonparametric regression. One advantage of ANN over conventional models (such as the empirical model) is the increased flexibility, reduced assumptions, online nondestructive measurement and tolerance of incomplete or noisy data (Omid et al., 2009; Rodríguez et al., 2014). The structure of a neural network is in form of interconnected layers. Haykin (1999) classified an ANN in three groups of structures based on their connection. These are the single layer feedforward network, the multi-layer feedforward network and the recurrent network.

Email: norhashila@upm.edu.my

Multi-layer feed forward network is widely used in the modelling of agricultural and food systems. This class of feedforward neural networks has an input layer (n), an output layer (m) and one or more hidden layers (h) (Omid et al., 2009). The number of neurons in the input and output layers is representative of the amount of independent variables (input) and dependent variables (output) respectively. A multilayer ANN model with three inputs (concentration of osmotic solution, temperature, and contact time) was used to predict the outputs (drying time, colour, texture, rehydration ratio, and hardness) of the osmo-convective drying of blueberries (Chen et al., 2001). Similar multilayer models have been reported for the prediction of the physical properties of osmotically dehydrated pumpkin (Zenoozian et al., 2007).

Many thin layer drying models have been proposed to describe the drying process of fruits and vegetables (Onwude *et al.*, 2016a). The widely applied categories of these models are the theoretical, semi-theoretical and empirical models (Akpinar, 2006; Doymaz, 2007; Erbay and Icier, 2010; Guiné *et al.*, 2011). Amongst these 3, the semi theoretical and theoretical models have been reported to be the most applicable. These categories of models are generally developed based on assumptions of geometry, mass diffusivity and conductivity of food products, and some do not always give accurate results (Ozdemir and Devres, 2000; Erbay and Icier, 2010; Onwude *et al.*, 2016a).

A great deal of research have been reported in literatures concerning the thin layer modelling of the drying process of different agricultural, biological and food products such as kiwifruits (Mohammadi et al., 2008; Darici and Şen, 2015), apple (Zarein et al., 2013), red pepper (Akpinar et al., 2003; Di and Crapiste, 2008; Vega-Gálvez et al., 2008) and pumpkin (Doymaz, 2007; Hashim et al., 2014; Onwude et al., 2016b). However, there are less information on new modelling approach such as Artificial Neural Network (ANN) in describing the drying behaviour or ways to analyse the drying experimental data of fruits and vegetables, in order to help advance the science. In general, ANN modelling can be used as a potential alternative to empirical and theoretical thin layer models in the drying of fruits and vegetables. ANN has been successfully applied in modelling and optimizing the drying processes of fruits and vegetables such as tomato (Movagharnejad and Nikzad, 2007), carrot (Erenturk and Erenturk, 2007), eggplant (Bahmani et al., 2015), onion (Jafari et al., 2015) and pepper (Jafari et al., 2016). Consequently, ANN techniques can be applied in

predicting the drying kinetics of pumpkin during hot air drying. It can help in the evaluation of drying parameters in real conditions, the optimization of processing condition and the increase on the overall drying efficiency. However, there is no report on the application of ANN technique in modelling the drying kinetics of pumpkin (*Cucurbita moschata*) in a convective hot air dryer.

The objective of this study is to evaluate the feasibility of applying multilayer ANN modelling as a non-destructive technique in describing the drying behaviour of pumpkin under different drying conditions and to compare the results of an ANN model with thin layer mathematical models.

Materials and Methods

Sample preparation

The Cucurbita moschata variety of pumpkin fruits were purchased locally from wholesalers in Malaysia and stored in a cold room at a temperature of $10 \pm 1^{\circ}\text{C}$ during the entire drying experiments which lasted for 14 days. The samples were selected based on same physical appearance (size, colour and shape). A total of 48 samples of pumpkin fruits were used in the experiments. The ANSI/ASAE oven method was used to determine the average initial moisture content of the samples. The average initial moisture content was found to be 6.2 (dry basis).

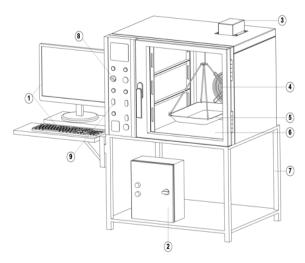
Drying experiments

Before each drying experiments, the pumpkin samples were selected, hand peeled, washed in running water and the pulp sliced into different dimensions. Subsequently, several drying experiments were conducted at constant temperatures of 50, 60, 70 and 80°C and an air velocity of 1.2 m/s. The sample slice thickness of 3, 4, 5 and 7 mm (uniform width of 20 mm and length 30 mm) was used and the relative humidity values was within the range 40 to 50% throughout the experiments. A total of 12 experimental runs were carried out with three replications and the average values were used for the moisture ratio estimation. In every experiment, the drying process continued until there was no further change in the masses of two consecutive measurements.

Drying equipment

A locally designed and fabricated convective dryer, fully automated, was used for the drying experiments (**Figure 1**). Details of the dryer used has been reported by Onwude *et al.* (2016b).

Figure 1. Schematics of the hot air oven (1= system unit; 2=



control panel; 3= load cell; 4= dryer fan; 5= dryer tray; 6= drying chamber; 7= dryer support; 8= dryer switch button; 9=air velocity switch button)

Mathematical modelling

Selected thin layer models (Page, Modified page, Henderson and Pabis, Two-term and Hii *et al.* models) were fitted to the experimental data obtained for the four different temperatures, sample thickness and drying time in the form of the moisture ratio (MR) versus time (Hii *et al.*, 2009; Vega-Galvez *et al.*, 2009; Chayjan *et al.*, 2013; Chen *et al.*, 2013; ANSI/ASAE 2014; Hashim *et al.*, 2014):

Artificial neural network (ANN)

The goodness of fit of the thin layer models and the ANN models to the experimental data was evaluated using the coefficient of determination (R^2) , the sum of squares error (SSE) and root mean square error (RMSE) such that the higher the value of R^2 and the lower the SSE and RMSE value, the better was the goodness of fit (Rayaguru and Routray, 2012; Tahmasebi *et al.*, 2014). They are computed mathematically as:

$$R^{2} = 1 - \left[\frac{\sum_{i=1}^{N} (MR_{pre,i} - MR_{\exp,i})^{2}}{\sum_{i=1}^{N} (MR_{pre} - MR_{\exp,i})^{2}} \right]$$
 (1)

SSE is also known as the sum of squares error, which measures the differences between each observation and the predicted data from the fit. It is the total deviation of the response values from the fit to the response values. Mathematically, it can be written as:

$$SSE = \left[\sum_{i=1}^{N} w_i \left(x_i - \hat{x}_i \right)^2 \right] \tag{2}$$

$$RMSE = \sqrt{\frac{\sum_{i=1}^{N} \left(\left(x_{iobs} - \hat{x}_{ipre} \right) \right)^{2}}{N}}$$
 (3)

where MRpre,i is the ith predicted moisture ratio, MRexp,i is the ith experimental moisture ratio, while N is number of observations. Also, x_{iobs} is the observed data value and x_{ipre} is the predicted value from the fit, w_i is the weighting applied to each data point, usually $w_i = 1$.

A multi-layer feed forward network structure with three input parameters (temperature, thickness and time), one output parameter (moisture ratio) and 1-2 hidden layers was trained using the moisture ratio data. A back-propagation algorithm was used in training of the model and a hyperbolic-tang transfer function was used in all cases. The thin layer experimental data was used for the neural network training. The input and output data was divided into two parts: 70% of the data for training and the remaining 30% of the data for testing and validation, which was randomly selected. The chosen hidden layer architectures were [4], [8], [10], [4, 4], [8, 8] and a [10, 10] matrix, where [8, 8] represents the two hidden layers with eight neurons each (Figure 2).

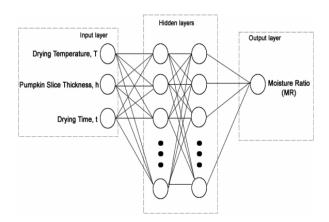


Figure 2. The selected multi-layer neural network scheme

The neural network toolbox of Matlab software version R2014a was used to train the ANN network, the number of hidden layers and neurons, the learning rule, the learning coefficient, the random number seed and the transfer/activation function. The performance of the various ANN configurations was compared using statistical parameters such as R², SSE and RMSE. The performance of the optimal neural network was then validated using a small data set not used in the training procedure. The optimisation algorithm used for training was the Levenberg-Marquardt Backpropagation Transfer function choice as given in Equation 4:

Logarithmic sigmoid, logsig (w, x)
=
$$1/(1 + e^{-(-w.x)})$$
 (4)

where x is the input vector and w is the adjustable weight vector. As such, the prediction ability was tested. Thereafter, the network weights and coefficients associated with the optimal ANN model were simulated so that it could be used for future predictions without the need of the neural network tools for the specific drying conditions.

Results and Discussion

Table 1 presents the results of fitting the selected thin layer models against the experimental data. From the statistical results, it can be seen that the best model, which has the highest R² and lowest SSE and RMSE values, is the Hii *et al.* model. This model has been reported as the best thin layer model for predicting the drying kinetics of pumpkin (Onwude *et al.*, 2015; Onwude *et al.*, 2016b).

Table 1 Statistical results of thin layer theoretical models

| Models | SSE | RMSE | \mathbb{R}^2 |
|---------------------|-------|--------|----------------|
| Page Model* | 1.762 | 0.0885 | 0.902 |
| Modified Page | 1.859 | 0.0909 | 0.896 |
| Henderson and Pabis | 1.851 | 0.0907 | 0.897 |
| Two Term Model | 1.774 | 0.0890 | 0.901 |
| Hii et al. Model* | 1.734 | 0.0884 | 0.902 |

^{*}models with best fitting results

Furthermore, the statistical results associated with training, validation and testing of the multi-layer feed forward network structure of pumpkin drying experimental data are shown in Table 2. During training, the data sets were used to evaluate the optimum number of hidden layers and neurons for multi-layer neural network modelling in order to determine the best predictive power. The results showed that the architecture with 2 hidden layers and 20 neurons [10, 10], gave the best results as compared to those of 1 hidden layer (4, 8 and 10 neurons) and 1 hidden layers (8 and 16 neurons) respectively.

In addition, the networks were found to be

susceptible to the number of neurons in their hidden layers. Consequently, fewer neurons led to under fitting, while too many neurons contributed to over fitting. From the results of Table 1 and Table 2, it can be seen that the ANN model is more accurate than the theoretical thin layer models with R2, RMSE and SSE values of 0.992, 0.036 and 0.207 respectively as compared to those of the Hii et al. model (R2 = 0.902, RMSE = 0.0884 and SSE = 1.734). Mokhtarian et al. (2014) reported that the Newton model gave better results compared with other thin layer models during the drying of pumpkin cubes. However, results of modelling using ANN showed that logsig activation function with 18 neurons in first hidden layer performed better in predicting the MR of pumpkin during hot air drying. Similar results on the application of ANN in predicting the drying kinetics of pumpkin (Cucurbita pepo) during osmotic dehydration, showed that logsig activation function with 2 hidden layers and 30 neurons adequately predicted the moisture changes (Zenoozian et al., 2007). ANN with 2 hidden layers have also been successful in predicting the drying behaviour of other fruits and vegetables. Nadian et al. (2015) reported that a multi-layered perceptron (MLP) ANN algorithm with 2 hidden layers and 35 neurons were best in predicting the moisture ratio of apple slices during hot air drying. Ghaderi et al. (2012) compared the performance of thin layer models with ANN model in predicting the drying kinetics of mushroom during microwave-vacuum drying. They concluded that the ANN model with 2 hidden layers and 30 neurons successfully predicted the drying kinetics of mushroom. The results of their comparison with thin layer models showed that the artificial neural networks performed better than mathematical models in predicting moisture ratio and drying rate of mushroom slices. Similar results on the performance of ANN models over thin layer models in predicting the moisture ration and drying rate of other fruits and vegetables have been reported such as bergamot (Sharifi et al., 2011), eggplant (Bahmani et al., 2015), onion (Jafari et al., 2015) and pepper (Jafari et al., 2016).

Table 2 Statistical results for multi-layer neural network models

| No.hidden layers | No. Neurons | Training | | Validation | | Test | | | | |
|---------------------|----------------|----------|-------|----------------|-------|-------|----------------|-------|-------|----------------|
| | | SSE | RMSE | \mathbb{R}^2 | SSE | RMSE | \mathbb{R}^2 | SSE | RMSE | \mathbb{R}^2 |
| 1 | 4 | 0.804 | 0.071 | 0.970 | 0.352 | 0.102 | 0.928 | 0.108 | 0.056 | 0.979 |
| 1 | 8 | 0.821 | 0.072 | 0.967 | 0.123 | 0.060 | 0.972 | 0.147 | 0.066 | 0.981 |
| 1 | 10 | 1.025 | 0.081 | 0.959 | 0.310 | 0.096 | 0.965 | 0.078 | 0.048 | 0.985 |
| 2 | 4, 4 | 0.900 | 0.076 | 0.967 | 0.345 | 0.101 | 0.927 | 0.131 | 0.062 | 0.962 |
| 2 | 8, 8 | 0.335 | 0.046 | 0.986 | 0.142 | 0.064 | 0.976 | 0.052 | 0.040 | 0.993 |
| 2* | 10, 10* | 0.207 | 0.036 | 0.992 | 0.063 | 0.043 | 0.991 | 0.184 | 0.074 | 0.999 |

^{*}best model based on statistical indicator

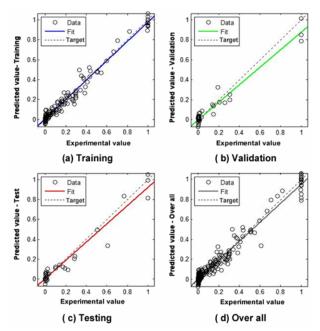


Figure 3. Predicted vs experimental data of pumpkin (*Cucurbita moschata*) using a multi-layer neural network (2 hidden layers, 20 neurons)

Figure 3(a-d) shows the correlation between the experimental and predicted values by an ANN neural network. The values of the training, validation, testing and overall dataset fitted along a linear line. The results demonstrated good agreement between the predicted and the experimental values of moisture ratio. Thus, the ANN model was able to accurately predict the moisture ratio of pumpkin during convective hot air drying.

Conclusion

In this study, the feasibility of using artificial neural network as a modelling tool for predicting the drying process of pumpkin was investigated. The results suggest that the ANN model provides better generalisation of the drying process as compared to the theoretical models. Consequently, the ANN model is able to describe a wider range of drying experiments while the application of theoretical models is limited to specific experimental conditions in most cases. The ANN model is also able to give better results even when the experimental conditions and data set are altered by the addition of new experimental data. Therefore, the ANN model may be considered as a suitable alternative modelling method in describing the drying behaviour of pumpkin. Thus, the artificial neural networks can be successfully applied for the online monitoring and control of industrial drying processes and operations. However, further study is required to ascertain the suitable of ANN in describing the heat and mass transfer process during drying.

Acknowledgements

The authors are grateful for the financial support received from Universiti Putra Malaysia under the Geran Putra research funding (GP-IPM/9421900).

References

Akpinar, E. K. 2006. Determination of suitable thin layer drying curve model for some vegetables and fruits. Journal of Food Engineering 73: 75–84.

Akpinar, E. K. Bicer, Y. and Yildiz, C. 2003. Thin layer drying of red pepper. Journal of Food Engineering 59(1): 99–104.

Alonge, A. F. and Onwude, D. I. 2013. Estimation of Solar Radiation for Crop Drying in Uyo, Nigeria Using a Mathematical Model. Advanced Materials Research 824: 420–428.

Bahmani, A. Jafari, S. M. Shahidi, S.A. and Dehnad, D. 2015. Mass Transfer Kinetics of Eggplant during Osmotic Dehydration by Neural Networks. Journal of Food Processing and Preservation (In press).

Chayjan, R. A. Salari, K. Abedi, Q. and Sabziparvar, A.A. 2013. Modelling moisture diffusivity, activation energy and specific energy consumption of squash seeds in a semi fluidized and fluidized bed drying. Journal of Food Science and Technology 50(4): 667–677.

Chen, C.R. Ramaswamy, H.S. and Alli, I. 2001. Prediction of quality changes during osmo convective drying of blueberries using neural network models for process optimization. Drying Technology 19: 507–523.

Chen, J. Zhou, Y. Fang, S. Meng, Y. Kang, X. Xu, X. and Zuo, X. 2013. Mathematical Modelling of Hot Air Drying Kinetics of Momordica charantia Slices and Its Color Change. Advance Journal of Food Science and Technology 5(9): 1214–1219.

Darici, S. and Şen, S. 2015. Experimental investigation of convective drying kinetics of kiwi under different conditions. Heat and Mass Transfer 51(8): 1167-76

Di, K. and Crapiste, G. 2008. Drying kinetics and quality changes during drying of red pepper. LWT-Food Science and Technology 41(5): 789–795.

Doymaz, I. 2007. The kinetics of forced convective airdrying of pumpkin slices. Journal of Food Engineering 79(1): 243–248.

Duan, X. Zhang, M. Mujumdar, A.S. and Wang, R. 2010. Trends in microwave-assisted freeze drying of foods. Drying Technology 28: 1-10.

Erbay, Z. and Icier, F. 2010. A review of thin layer drying of foods: theory, modelling, and experimental results. Critical Reviews in Food Science and Nutrition 50(5): 441–464.

Erenturk, K. Erenturk, S. and Tabil, L.G. 2004. A comparative study for the estimation of dynamical drying behavior of Echinacea angustifolia: regression analysis and neural network. Computers and Electronics in Agriculture 45(1-3): 71–90.

- Erenturk, S. and Erenturk, K. 2007. Comparison of genetic algorithm and neural network approaches for the drying process of carrot. Journal of Food Engineering 78(3): 905–912.
- Ghaderi, A. Abbasi, S. Motevali, A. and Minaei, S. 2012. Comparison of mathematical models and artificial neural networks for prediction of drying kinetics of mushroom in microwave vacuum dryer. Chemical Industry and Chemical Engineering Quarterly 18(2): 283–293.
- Guiné, R. P. F. Pinho, S. and Barroca, M. J. 2011. Study of the convective drying of pumpkin (Cucurbita maxima). Food and Bioproducts Processing 89(4): 422–428.
- Hashim, N. Onwude, D. and Rahaman, E. 2014. A Preliminary Study: Kinetic Model of Drying Process of Pumpkins (*Cucurbita moschata*) in a Convective Hot Air Dryer. Agriculture and Agricultural Science Procedia 2(2): 345–352.
- Haykin, S. 1999. Neural Networks: A Comprehensive Foundation, 2nd ed., New Jersey: Prentice Hall.
- Hii, C.L. Law, C.L. and Cloke, M. 2009. Modelling using a new thin layer drying model and product quality of cocoa. Journal of Food Engineering 90(2): 191–198.
- Jafari, S. M. Ganje, M. Dehnad, D. and Ghanbari, V. 2015. Mathematical, Fuzzy Logic and Artificial Neural Network Modeling Techniques to Predict Drying Kinetics of Onion. Journal of Food Processing and Preservation 40: 329–339.
- Jafari, S. M. Ghanbari, V. Ganje, M. and Dehnad, D. 2016. Modeling The Drying Kinetics Of Green Bell Pepper in a Heat Pump Assisted Fluidized Bed Dryer 39(2): 98–108.
- Krokida, M.K. Karathanos, V.T. Maroulis, Z.B. and Marinos-Kouris, D. 2003. Drying kinetics of some vegetables. Journal of Food Engineering 59(4): 391–403.
- Mohammadi, A. Rafiee, S. Emam-djomeh, Z. and Keyhani, A. 2008. Kinetic Models for Colour Changes in Kiwifruit Slices during Hot Air Drying. World Journal of Agricultural Sciences 4(3): 376–383.
- Mokhtarian, M. Koushki, F. Bakhshabadi, H. Askari, B. Garmakhany, A. D. and Rashidzadeh, S. H. 2014. Feasibility investigation of using artificial neural network in process monitoring of pumpkin air drying. Quality Assurance and Safety of Crops and Foods 6(2): 191–199.
- Movagharnejad, K. and Nikzad, M. 2007. Modelling of tomato drying using artificial neural network. Computers and Electronics in Agriculture 59(1-2): 78–85.
- Mujumdar, A.S. Law, C.L. 2010. Drying technology: Trends and applications in postharvest processing. Food Bioprocess Technology 3(6): 843-852.
- Murkovic, M. Mulleder, U. and Neunteufl, H. 2005. Carotenoid content in different varieties of Pumpkins. Journal of Food Composition and Analysis 15(6): 633–638.

- Nadian, M. H. Rafiee, S. Aghbashlo, M. Hosseinpour, S. and Mohtasebi, S. S. 2015. Continuous real-time monitoring and neural network modeling of apple slices color changes during hot air drying. Food and Bioproducts Processing 94: 263–274.
- Onwude, D.I. Hashim, N. Janius, R. Nawi, N. and Abdan, K. 2015. Computer simulation of convective hot air drying kinetics of pumpkin (*Cucurbita moschata*). In Law, C. L., Hii, C. L., Ong, S. P., Chiang, C. L., Show, P. L. and Khoiroh, L. (Eds). Proceedings of the 8th Asia-Pacific Drying Conference (ADC2015), p. 122-129. Kuala Lumpur: University of Nottingham, Malaysia Campus.
- Onwude, D.I. Hashim, N. Janius, R.B. Nawi, N.M. and Abdan, K. 2016a. Modeling the Thin-Layer Drying of Fruits and Vegetables: A Review. Comprehensive Reviews in Food Science and Food Safety 15(3):599-618
- Onwude, D. I. Hashim, N. Janius, R. Nawi, N.M. and Abdan, K. 2016b. Evaluation of Suitable Thin Layer Model for Drying of Pumpkin under Forced Air Convection. International Food Research Journal 23(3):1173-1181.
- Omid, M. Baharlooei, A. and Ahmadi, H. 2009. Modelling Drying Kinetics of Pistachio Nuts with Multilayer Feed-Forward Neural Network. Drying Technology 27(10): 1069–1077.
- Ozdemir, M. and Devres, Y.O. 2000. The thin layer drying characteristics of hazelnuts during roasting. Journal of Food Engineering 42(4): 225–233.
- Rayaguru, K. and Routray, W. 2012. Mathematical modelling of thin layer drying kinetics of stone apple slices. International Food Research Journal 19(4): 1503–1510.
- Rodríguez, J. Clemente, G. Sanjuán, N. and Bon, J. 2014. Modelling drying kinetics of thyme (Thymus vulgaris L.): theoretical and empirical models, and neural networks. Food Science and Technology International 20(1): 13–22.
- Sharifi, M. Rafiee, S. Ahmadi, H. and Rezaee, M. 2011. Prediction of moisture content of Bergamot fruit during thin-layer drying using artificial neural networks. In Pichappan, P., Ahmadi, H., and Ariwa E. (Eds). Innovative Computing Technology, p. 71-80. Berlin Heidelberg: Springer.
- Tahmasebi, A. Yu, J. Han, Y. Zhao, H. and Bhattacharya, S. 2014. A kinetic study of microwave and fluidized-bed drying of a Chinese lignite. Chemical Engineering Research and Design 92(1): 54–65.
- Vega-Gálvez, A. Andrés, A. Gonzalez, E. Notte-Cuello, E. Chacana, M. and Lemus-Mondaca, R. 2009. Mathematical modelling on the drying process of yellow squat lobster (Cervimunida jhoni) fishery waste for animal feed. Animal Feed Science and Technology 151(3-4): 268–279.
- Vega-Gálvez, A. Lemus-Mondaca, R. Bilbao-Sáinz, C. Fito, P. and Andrés, A. 2008. Effect of air drying temperature on the quality of rehydrated dried red bell pepper (var. Lamuyo). Journal of Food Engineering 85(1): 42–50.

- Zarein, M. Samadi S.H. and Barat, G. 2013. Kinetic Drying and Mathematical Modelling of Apple Slices on Dehydration Process. Journal of Food Processing and Technology 4(7): 1-4.
- Zenoozian, M.S. Devahastin, S. Razavi, M.A. Shahidi, F. and Poreza, H.R. 2007. Use of Artificial Neural Network and Image Analysis to Predict Physical Properties of Osmotically Dehydrated Pumpkin. Drying Technology 26(1): 132–144.