COMMUNICATION II

Acoustic Properties of Lanthanum-Samarium Phosphate Glasses

Received 7 April 1994

ABSTRAK

Ciri akustik bagi kaca(La2O3)x(Sm2O3)y(P2O5)(1-x-y) dengan komposisi menghampiri metafosfat telah diperolehi menerusi pengukuran masa transit bagi gelombang ultrasonik 10MHz sebagai fungsi kepada suhu dan tekanan hidrostatik. Bagi setiap sampel kaca, komponen pemalar kenyal tahap keduanya Cij (SOEC) meningkat apabila suhu diturunkan menghampiri 10 K; hal ini bersesuaian dengan interaksi diantara fonon dan sistem dua-paras. Hasil pengukuran kesan tekanan hidrostatik ke atas halaju gelombang ultrasonik telah digunakan bagi menentukan nilai terbitan tekanan hidrostatik (dC_{ii}/dP)_{TP=0} bagi pemalar kenyal dan (dBos/dP)_{T,P=0} bagi modulus pukal Bo pada suhu bilik (293K). Nilainilai (dC_{11}/dP) , (dC_{44}/dP) , dan (dB_0/dP) , bagi kaca kajian bermagnitud kecil tetapi positif: ini menunjukkan struktur kaca menjadi lebih padat di bawah tekanan. Ciri kekenyalan di bawah tenakan bagi kaca tenari ini berada di antara kaca $(Sm_2O_3)_v(P_2O_5)_{(1-x)}$ dan $(La_2O_3)_v(P_2O_5)_{(1-x)}$. Penggantian ion La^{3+} oleh ion Sm³⁺ dalam kaca tenari fosfat menyebabkan berlakunya kesan perlembutan mod akustik yang sedikit. Perbincangan juga meliputi sumber-sumber yang memungkinkan perihal kesan pengubahsuaian ion La³⁺ dan Sm³⁺ yang berbeza ke atas sifat taklinear kaca metafosfat.

ABSTRACT

From measurements of changes in transit time of 10 MHz of ultrasonic waves as a function of temperature and hydrostatic pressure, the acoustic properties of $(La_2O_3)_x(Sm_2O_3)_y(P_2O_5)_{(1-x-y)}$ glasses with compositions near to that corresponding to the metaphosphate have been determined. For each glass, the second order elastic stiffness tensor components C_{ij}s (SOEC) continue to increase down to 10 K in a manner consistent with phonon interactions with twolevel systems. Measurements of the effects of hydrostatic pressure on the ultrasonic wave velocities have been used to determine the hydrostatic pressure derivatives $(dC_{ij}/dP)_{T,P=0}$ of the SOEC and $(dB_0s/dP)_{T,P=0}$ of the bulk modulus B₀ at room temperature (293K). For these glasses, (dC11/dP), (dC44/dP), and (dB_o/dP) , are small but positive; the corresponding glasses stiffen under pressure. The elastic behaviour under pressure of these glasses lies intermediate between those of $(Sm_2O_3)_v(P_2O_5)_{(1-x)}$ and $(La_2O_3)_v(P_2O_5)_{(1-x)}$ glasses. Replacement of La³⁺ by Sm³⁺ in the ternary phosphate glasses drives a slight acoustic mode softening. Possible sources of the different effect of La3+ and Sm³⁺ modifiers on the nonlinear acoustic properties of metaphosphate glasses are discussed.

INTRODUCTION

The binary metaphosphate glasses containing La³⁺ (Mierzejewski et al. 1988a) and Sm³⁺ (Mierzejewski et al. 1988b; Sidek et al. 1988; Senin et al. 1992; Senin et al. 1993a) as network modifiers exhibit interesting differences in their elastic behaviour under the effects of temperature and pressure. The La³⁺ phosphate glasses show normal behaviour; the application of hydrostatic pressure increases the ultrasonic wave velocities - the usual elastic response to pressure. By contrast, the Sm³⁺ phosphate glasses show an anomalous elastic behaviour under pressure; the hydrostatic pressure derivatives $(\partial C_{11}^{\delta}/\partial P)_{T,P=0}$ and $(\partial C_{44}^{\delta}/\partial P)_{T,P=0}$ of the SOEC are negative; the longitudinal γ_{I} and shear γ_{S} acoustic mode Gruneisen parameters are negative. Hence, the long-wavelength acoustic phonons soften under pressure. As a consequence, the Sm³⁺ phosphate glasses have a negative hydrostatic pressure derivative $(\partial B^{S}_{0}/\partial P)_{T,P=0}$ of the adiabatic bulk modulus B^{S}_{0} : when subjected to high pressure, they have the remarkable property of becoming easier to squeeze.

It is our aim to correlate the elastic behaviour of ternary phosphate glasses $(La_2O_3)_x(Sm_2O_3)_y(P_2O_5)_{(1-x-y)}$ containing both La^{3+} and Sm^{3+} as network modifiers with those of the binary La^{3+} and Sm^{3+} phosphate glasses. The corresponding glasses have a composition close to that of metaphosphate $R(PO_3)_3$, where R corresponds to La or Sm. The purpose of this study has been to find out whether the elastic properties under temperature and pressure change systematically when La^{3+} replaces Sm^{3+} .

MATERIALS AND METHODS

Phosphate glasses of the types $(La_2O_3)_x(Sm_2O_3)_y(P_2O_5)_{(1-x-y)}$, $(La_2O_3)_x$ $(P_2O_5)_{(1-x)}$ and $(Sm_2O_3)_x(P_2O_5)_{(1-x)}$ were prepared from laboratory reagent 99.9% purity grades of (P_2O_5) , (La_2O_3) and (Sm_2O_3) . The oxides were mixed together in quantities of about 25 g and then heated for one hour at 500°C in a covered aluminium crucible inside an electric furnace. The mixture was then melted in a second furnace and held for a further hour at 1350°C. The molten mixture was quenched rapidly into a preheated (500°C) steel split mould to make a glass. After casting, the glass was transferred immediately to an annealing furnace at 500°C for 24 h. The furnace was then switched off and the glass allowed to cool down to room temperature at a rate of 0.5°C/min. The glasses prepared using this technique are transparent and of optical quality. The compositions of the glass samples were determined by quantitative analysis using a JEOL JXA-8600M electron probe microanalyser (EPMA) fitted with wavelength-dispersive spectrometers (WDS). The pure samples of SmS and LaP_5O_{14} were used as standard. The density was measured at room temperature and atmospheric pressure by Archimedes' method using toluene as a flotation fluid. The chemical composition and the density of each glass are given in Table 1.

TABLE 1

Acoustic properties of ternary lanthanum-samarium glasses $[(La_2O_3)_x(Sm_2O_3)_y(P_2O_5)_{I-x\cdot y}]$ compared with those of binary lanthanum $[(La_2O_3)_x(P_2O_5)_{I-x}]$ and samarium phosphate glasses $[(Sm_2O_3)_x(P_2O_5)_{I-x}]$ at room temperature (293K)

Sample Composition	Ternary lanthanum samarium phosphate glasses		Binary lanthanum phosphate glasses		Binary samarium phosphate glasses	
	x=0.055 y=0.206	x=0.166 y=0.086	x=0.222	x=0.263	x=0.212	x=0.224
Density (kgm ⁻³)	3505	3569	3346	3413	3271	3280
Velocity (m/s) v_L v_S	4582 2608	4630 2631	4428 2491	4451 2599	4516 2674	4500 2684
SOEC (GPa) C^{S}_{11} C^{S}_{44}	73.7 23.8	76.5 24.7	65.9 20.8	$\begin{array}{c} 67.6\\ 23.1 \end{array}$	66.7 23.4	66.4 23.6
Elastic moduli (GPa) B^{S}_{0} E^{S}	41.9 60.1	$46.6 \\ 62.3$	38.2 52.7	36.9 57.2	35.9 57.7	34.9 57.8
Poisson's ratio $\sigma^{\scriptscriptstyle{S}}$	0.261	0.262	0.270	0.241	0.230	0.224
$\begin{array}{l} (\partial C^{\mathrm{S}}_{11}/\partial P)_{P=0} \\ (\partial C^{\mathrm{S}}_{44}/\partial P)_{P=0} \\ (\partial B^{\mathrm{S}}_{0}/\partial P)_{P=0} \end{array}$	$0.08 \\ 0.02 \\ 0.05$	$1.50 \\ 0.06 \\ 1.43$	$2.19 \\ 0.11 \\ 2.04$	3.56 0.13 3.39	-1.31 -0.67 -0.41	-1.09 -0.72 -0.13
$egin{array}{c} m{\gamma}_{_L} \ m{\gamma}_{_S} \ m{\gamma}^{_{Sl}} \end{array}$	-0.14 -0.15 -0.15	0.26 -0.12 0.01	0.47 -0.06 0.11	0.80 -0.06 0.23	-0.51 -0.68 -0.67	-0.45 070 -0.62

Samples were cut and polished until the faces were flat and parallel to within 10-3 radians and with a thickness of about 6 mm, suitable for ultrasonic wave velocity measurements. Parallelism of the faces was examined using an optical interference method and confirmed to within one wavelength of sodium light. For the ultrasonic experiments, quartz transducers (X-cut for longitudinal; Y-cut for shear waves), driven at their fundamental

frequency of 10 MHz, were bonded to the specimens. Nonaq stopcock grease was used as the bonding agent between sample and transducer in the low temperatue region and above room temperature Dow Resin 276-V9 was employed.

The ultrasonic wave velocities were measured from 350 K down to 10 K using the pulse echo overlap technique (Papadakis 1967; Sidek 1989), which has a sensitivity of better than 1 part in 10^5 . The sample was placed in a closed-cycle helium cryostat and the temperature was monitored using a temperature sensor and recorded (to better than ± 0.1 K) using a digital multimeter. This technique was also used to determine the changes in ultrasonic wave velocity under hydrostatic pressure up to 0.15 GPa, over which a linear dependence was found. The pressure was applied in a piston-and-cylinder apparatus using silicone oil as the pressure-transmitting medium. The pressure was determined from the change in resistance of a pre-calibrated manganin wire coil in the pressure cell.

RESULTS AND DISCUSSION

The longitudinal v_I and shear v_s ultrasonic wave velocities, the adiabatic SOEC, as well as related physical properties, obtained at room temperature and atmospheric pressure for each glass are given in Table 1. The temperature dependencies of the ultrasonic wave velocities of $(La_2O_3)_x(Sm_2O_3)_y$ $(P_{2}O_{5})_{(1-x-y)}$ glasses are shown in Fig. 1. The results are conveniently separated into two temperature ranges: (a) below about 100K, where the presence of structural relaxation processes attributed to two-level systems is responsible for the observed increase in acoustic mode velocity, and (b) above about 100K where anharmonic effects, the central concern of this particular investigation, are observed. The results in region (a) are similar, although less pronounced, to those observed previously for Sm³⁺ phosphate glasses (Senin et al. 1993a), Eu³⁺ (Farok et al. 1992) phosphate glasses and La³⁺ phosphate glasses (Sidek et al. 1988). The universal properties of glasses at very low temperatures can be explained in two-level systems and the details are available elsewhere (Anderson et al. 1972; Pohl 1981; Buchenau et al. 1986). In region (b) (above 100K) we observed the normal behaviour associated with anharmonicity: dv_1/dT and dv_3/dT are negative and approximately constant, and are in reasonable agreement with quasiharmonic Debye model for phonon anharmonicity (Sidek 1989).

The relative changes induced by hydrostatic pressure at room temperature on the natural velocity $((W/W_0)-1)$ of longitudinal and shear ultrasonic waves propagated in $(La_2O_3)_x(Sm_2O)_y(P_2O_5)_{(1-x-y)}$ glasses are given in *Fig. 2*. The relative changes in natural velocity for all glasses were found to be linearly dependent upon hydrostatic pressure. The ternary glasses display intermediate pressure dependencies to those of the binary La³⁺ and Sm³⁺ metaphosphate glasses. As a consequence, the hydrostatic pressure derivatives

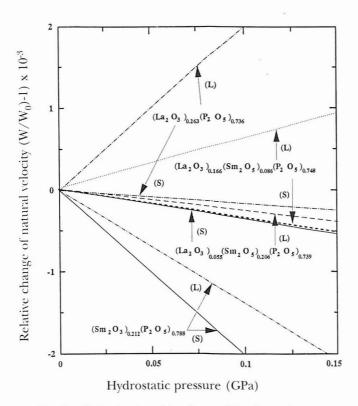


Fig. 1. The temperature dependences of the ultrasonic wave velocities of lanthanum-samarium phosphate glasses

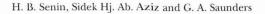
 $(\partial C_{11}^{S}/\partial P)_{P=0}$ of both $(La_2O_3)_x(Sm_2O_3)_y(P_2O_5)_{(1-x-y)}$ glasses are positive with small values. The $(La_2O_3)_x(Sm_2O_3)_y(P_2O_5)_{(1-x-y)}$ glasses stiffen in the normal manner under pressure. The bulk modulus, which to first order in pressure *P*, is given by :

$$B^{I}(P) = B^{I}_{0} + P(\partial B^{S}/\partial P)_{TP=0}$$

becomes larger as the pressure is increased. These ternary glasses, similar to the La³⁺ phosphate glasses (Sidek *et al.* 1988) become harder to squeeze under pressure, in sharp distinction from the Sm³⁺ phosphate glasses (Senin *et al.* 1993a) which soften under pressure.

To gain useful insight into the effect of pressure on the vibrational frequency in the long-wavelength limit, the acoustic mode Gruneisen parameters (Thurston and Brugger 1964), which express the volume dependences of the normal mode frequency ω , given by :

$$\gamma_{\rm i} = -\frac{d(\ln \omega_{\rm i})}{d(\ln V)}$$



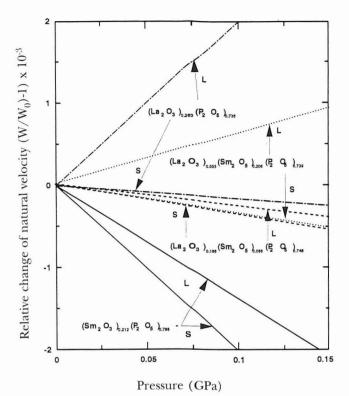


Fig. 2. The hydrostatic pressure dependences of the relative change of the natural wave velocity of lanthanumsamarium phosphate glasses at 293K (L and S are the

longitudinal and shear modes)

are utilized. For an isotropic material there are only two contributions to the generalized elastic Gruneisen parameters γ^{el} , one associated with longitudinal modes γ_I and the other with shear modes γ_S . Calculated values of these two mode gammas and the mean long-wavelength acoustic mode Gruneisen parameters γ^{el} of the $(La_2O_3)_{0.055}(Sm_2O_3)_{0.206}(P_2O_5)_{0.739}$ and $(La_2O_3)_{0.166}$ $(Sm_2O_3)_{0.086}(P_2O_5)_{0.748}$ glasses at room temperature are compared with those of the binary La³⁺ and Sm³⁺ phosphate glasses (Table 1). The Gruneisen mode gammas are negative for the Sm³⁺ phosphate glasses: application of pressure causes the long-wavelength acoustic mode frequencies and energies to decrease (Mierzejewski et al. 1988a; Sidek 1989). However, the acoustic mode Gruneisen parameters γ^{el} for the La³⁺ phosphate glasses show normal behaviour in being positive (Mierzejewski et al. 1988a; Sidek et al. 1988). From Table 1, it is clearly seen that the ternary glass richest in samarium has negative values of acoustic mode Gruneisen parameter, an indication of acoustic mode softening in this glass as found in samarium phosphate glasses. In contrast, the ternary phosphate glass richest in lanthanum follows the trends of lanthanum

phosphate glasses. Replacement of Sm³⁺ by La³⁺ in the ternary $La_{2}O_{3}$ (Sm₂O₃)_v (P₂O₅)_(1-x-v) glasses results in an intermediate elastic behaviour under pressure between those of the binary phosphate glasses; the acoustic mode Gruneisen gammas are shifted in the positive direction. Hence, the replacement of Sm³⁺ by La³⁺ negates the mode softening effect of Sm³⁺. The physical explanation for this difference between the influences of La³⁺ and Sm³⁺ ions is not fully understood. The main chemical difference between them is that while lanthanum has an exclusively trivalent ion state La³⁺, samarium can exist as either Sm³⁺or the much larger size of Sm²⁺. Application of pressure to divalent samarium crystalline compounds induces a transition via an intermediate valence state towards a trivalent state (Javaraman et al. 1970). An example is SmS. The transition from the electronic condifiguration 4f⁶5d⁰ to time sharing with 4f⁵5d¹involves a marked size reduction of the Sm³⁺ ions and as a result, crystalline SmS shows the anomalous decrease of ultrasonic wave velocity under pressure (Tu Hailing et al. 1984). Hence it is believed (Mierzejewski et al. 1988a; Sidek et al. 1988) that one explanation (among others) of the anomalous elastic behaviour of the Sm³⁺ phosphate glasses could be that the samarium ions are in a mixed valent state and that under pressure the 2+ component is reduced at the expense of 3+ so that the ions occupy a smaller volume with a consequent reduction in elastic modulus. At the beginning, it could be salient that the elastic behaviour under pressure of Eu3+ phosphate glasses shows similar anomalies to those found for the Sm3+ phosphate glasses. Furthermore, europium can occur in either a divalent or trivalent state; its compounds can also show valence instabilities associated with Eu²⁺ and Eu³⁺ states. However, the fluorencence studies of Eu³⁺ and Sm³⁺ (Senin et al. 1993b) phosphate glasses have shown that divalent ion is absent, or at most in very low concentration - not sufficient to yield the observed large elastic anomalies. In addition, negative pressure dependences of the SOEC are not restricted to the glasses containing variable valence rare earth ions: pressure-induced acoustic mode softening has recently been observed in Gd³⁺ metaphosphate glasses, even though the effects are much smaller than in the Sm³⁺ and Eu³⁺ phosphates. The gadolinium ions are strictly trivalent.

Another possibility is that differences in glass structure could cause the diversions in nonlinear acoustic properties of the phosphate glasses containing La^{3+} or Sm^{3+} ions as network modifiers. Structural differences are not expected to be great because the Raman spectra of the two glass types are very similar (Farok *et al.* 1992) and moreover the ion sizes of La^{3+} (1.04) and Sm^{3+} (1.04) are the same. An indication that there indeed are subtle differences in structure comes from the observation (Table 1) that the densities of glasses containing La^{3+} tend to be slightly higher than those containing the same composition of Sm^{3+} , even though La^{3+} is lighter than Sm^{3+} . Phosphate glasses are built up from PO₄ tetrahedral units in which one oxygen atom is doubly

H. B. Senin, Sidek Hj. Ab. Aziz and G. A. Saunders

bonded to the phosphorus, and does not contribute to the coherence of the network; pairs of PO₄ tetrahedra can share only one corner. Phosphate glasses having the metaphosphate composition are comprised of long polymeric chains consisting of PO₄ tetrahedra connected at two corners so that there are two non-bridging oxygen atoms on each tetrahedron (Martin 1991). Application of pressure induces similar decreases in the elastic stiffnesses of vitreous SiO₉ and Pyrex glass. In the case of vitreous SiO₉, the pressureinduced, acoustic mode softening effects have been attributed to nonlinear acoustic contributions arising from bending vibrations of the bridging oxygen atoms (Sato and Anderson 1980). Another possible source could be coupled rotations of SiO₄ tetrahedra which seem to constitute low-frequency harmonic vibrations (Buchenau et al. 1986). In an analogous way, nonlinear effects of the vibrational modes associated with the corner-linked PO₄ tetrahedra might be responsible for the elastic anomalies found in rare earth phosphate glasses. Thus, either bending vibrations of the bridging oxygen ions or coupled rotations of PO₄ tetrahedra could be the origin of the acoustic mode softening under pressure which weakens the binding energy in the phosphate network.

> H.B. SENIN, SIDEK HJ. AB. AZIZ and G.A. SAUNDERS*

Ultrasonic Research Group Department of Physics Faculty of Science and Environmental Studies Universiti Pertanian Malaysia, 43400 Serdang, Selangor, Malaysia *School of Physics, Bath, Claverton Down, Bath BA2 7AY, United Kingdom

REFERENCES

- ANDERSON, P.W., B.I. HALPERIN and C.M. VARMA. 1972. Anomalous low-temperature thermal properties of glasses and spin glasses. *Philos. Mag.* 25: 1.
- BUCHENAU, U., M. PRAGER, N. NUCKER, A.J. DIANOUX, N. AHMAD and W. A. PHILLIPS. 1986. Low-frequency modes in vitreous silica. *Phys. Rev.* B 34: 5665-5673.
- FAROK, H.M., G.A. SAUNDERS, W. POON and H. VASS. 1992. Low temperature fluorescence, valence state and elastic anomalies of samarium phosphate glasses. J. Non-Cryst. Solids 142: 175.
- JAYARAMAN, A., V. NARAYAMANURTI, E. BUCHER and R.G. MAINES. 1970. Continuous and discontinuous semiconductor-metal transition in samarium monochalcogenides under pressure. *Phys. Rev. Lett.* 25: 1430-1433.
- MARTIN, S.W. 1991. Review of the structure of phosphate glasses. Eur. J. Solid State Inorg. Chem. 28: 163-205.

- MIERZEJEWSKI, A., G.A. SAUNDERS, H.A.A. SIDEK and B. BRIDGE. 1988a. Vibrational properties of samarium phosphate glasses. J. Non-Cryst. Solids 104: 323.
- MIERZEJEWSKI, A., G.A. SAUNDERS, H.A.A. SIDEK, R.N. HAMPTON and I.J. AL-MUMMAR. 1988b. Valence instability of samarium ion in a phosphate glass. *Solid State Ionics* 28-30: 78.
- PAPADAKIS, E.P. 1967. Ultrasonic phase velocity by the pulse-echo-overlap method incorporating diffraction phase corrections. J. Acoust. Soc. Amer. 42: 1045.
- PHILLIPS, W.A. 1972. Tunnelling states in amorphous solids. J. Low Temp. Phys. 7: 351.
- POHL, R.O. 1981. Low temperature specific heat of glasses. In: Amorphous Solids Low Temperature Properties, ed. W. Phillips, p. 27-52. Berlin: Springer-Verlag.
- SATO, Y. and O.L. ANDERSON. 1980. A comparison of the acoustic and thermal gruneisen parameters for three glasses at elevated pressure. *J. Phys. Chem. Phys. Solids* **41**: 401-410.
- SENIN, H.B., H.A.A. SIDEK, P.J. FORD, G.A. SAUNDERS, Q. WANG, R.C.J. DRAPER and W.A. LAMBSON. 1993b. A comparison between the elastic and nonlinear acoustic properties of neodymium and samarium phosphate glasses. In: Advances in Amorphous State Chemistry, p. 55. Sheffield: Society of Glass Technology..
- SENIN, H.B., Q. WANG, G.A. SAUNDERS, R.C.J. DRAPER, H.M. FAROK, M. CANKURTARAN, P.J. FORD, W. POON, H. VASS and B. BRIDGE. 1992. Ultrasonic studies of rare earth phosphate glasses. In: *Developments in Acoustics and Ultrasonics*, ed. M. Povey and J. McClements p. 197-201.London: Institute of Physics.
- SENIN, H.B., Q. WANG, G.A. SAUNDERS and E.F. LAMBSON. 1993a. Nonlinear acoustic properties of samarium phosphate glasses. J. Non-Cryst. Solids 152: 83-96.
- SIDEK, H.A.A. 1989. An ultrasonic study of the elastic properties and acoustic mode vibrational anharmonicity in glasses and crystals. Ph.D. thesis, University of Bath.
- SIDEK, H.A.A., G.A. SAUNDERS, R.N. HAMPTON, R.C.J. DRAPER and B. BRIDGE. 1988. Samarium ion valence instability in a glassy matrix. *Phil. Mag. Let.* **7**: 49-53.
- THURSTON, R.N. and K. BRUGGER. 1964. Third-order elastic constants and the velocity of small amplitude elastic waves in homogeneously stressed media. *Phys. Rev.* 133: A1604-A1610.
- TU HAILING, G.A. SAUNDERS and H. BACH. 1984. The elastic behaviour under pressure of semiconducting SmS. Phys. Rev. 29: 1848.